# **User Guide: Sight Word Park Online Activities**

In this guide, teachers will learn how to use the games and how to create their own games by entering question stems and options to cater for various needs.

http://wlts.edb.hkedcity.net/WLTS/filemanager/file/english/Sight\_Word\_Park.zip

# **Getting Started**

#### 1. System requirement:

Your computer should have the following softwares installed: Internet Explorer 7 or above and Adobe Flash Player 11 or above

# 2. Download the games:

Go to the <u>Preview Page</u>; right click the save icon and click *Save As*.



# 3. Unzip the file:

Right-click the file and then click *Extract* on the shortcut menu. Tip: To run the game, save all the extracted files in **ONE** folder.

# 4. Start the game:


Double click *sightwordpark\_intro.swf* to open the main menu. Click on one of the game stalls to choose a game.



# **Online Activity 1 – Water Splash**

In this game, learners will need to identify the sight words from the word search puzzle. Click on the letters to locate a word.

#### 1. Interface:



Reset: Remove the letters you selected.

Shoot: Confirm the letters you selected.

Hints: Provide hints to help players locate the words.

Hide Words: Hide the words from the word wall on the left.

Next Puzzle: Randomly generate a new puzzle.

Back: Go back to the game menu.

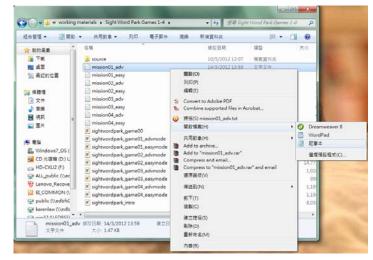
# 2. Create a puzzle using your own words

Open the game folder. Double-click the text files to edit the word lists.

To edit words in Easy Mode, right click *mission01\_easy.txt* and open it with Notepad. To edit words in Pro Mode, right click *mission01\_adv.txt* and open it with Notepad.

Edit the text files and save the changes when you finish.

- Type ONE word per line. Do not enter any punctuations or spaces.
- Words can only use alphabetic characters.
- A minimum of 20 words is required
- NO DUPLICATE WORDS ALLOWED. If you have a word listed more than one time, an error may occur.
- For Easy Mode, words can have 3 to 6 letters; for Pro Mode, words can have 3 to 8 letters.
- Lots of long words may cause an error as we cannot find a place for all the words.

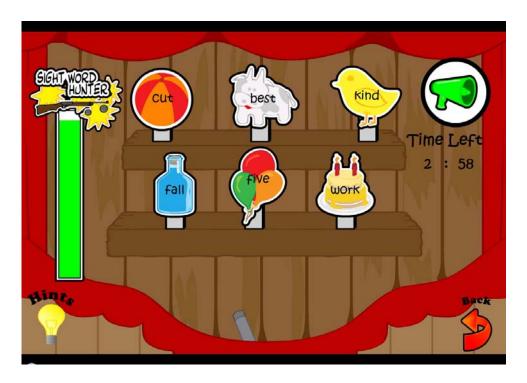


mission01_easy.txt	
檔案(F) 編輯(E) 格式(	(O) 檢視(V)
說明(H)	
and	
away	
big	
blue	
can	
come	
down	
find	
for	E
funny	
help	
here	
jump	
little	
look	
make	
not one	
play	
red	
run	
said	
see	
the	
three	
two	
where	
yellow	
you	
all	
are	
ate	
black	
brown	-
€	►

# **Online Activity 2 – Sight Word Hunter**

Listen to a word and click on the correct cardboard animal.

#### 1. Interface:



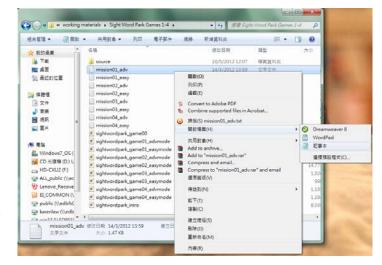
The Speaker Icon: Listen to the word again.

Back: Go back to the game menu.

#### 2. Create a new game using your own words

Open the game folder. Double-click the text files to edit the word lists.

To edit words in Easy Mode, right click *mission02\_easy.txt* and open it with Notepad. To edit words in Pro Mode, right click *mission02\_adv.txt* and open it with Notepad.



Sight Word Park (Trial Version)

Edit the text files and save the changes when you finish.

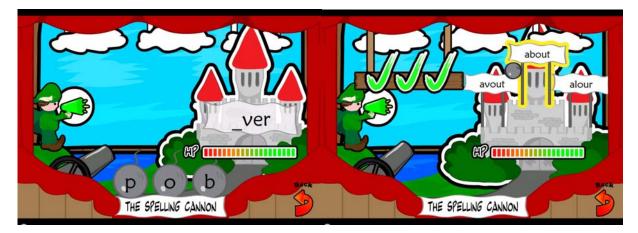
- Type ONE word per line.
  Do not enter any punctuations or spaces.
- Words can only use alphabetic characters.
- A minimum of 20 words is required
- NO DUPLICATE WORDS ALLOWED. If you have a word listed more than one time, an error may occur.

檔案(F)	編輯(E)	格式(0)	檢視(⊻)	說明(出)	
a					
all					Ĺ.
after					
and					
am					
again					1
away					
are					
an					
big					L
at					
any					
blue					
ate					
as					
can					
be					
ask					
come black					
by by					
down					
brown					
could					
find					
but					
every					
for					
came					
fly					
funny					
did					
from					
from go					
from					

# Online Activity 3 – The Spelling Cannon

The letters of words are either missing (in Easy Mode) or mixed up (in Pro Mode). Learners have to choose the correct letters / words to complete the game.

# 1. Interface:



5

The Speaker Icon: Listen to the word again.

#### Back: Go back to the game menu.

#### 2. Create a new game using your own words

Open the game folder. Double-click the text files to edit the word lists.

To edit words in Easy Mode, right click *mission03\_easy.txt* and open it with Notepad. To edit words in Pro Mode, right click *mission03\_adv.txt* and open it with Notepad.

合管理 👻 🛄 開啟	▼ 共用對象 ▼ 列印 電子郵件		<b>壳錄 新增資料</b> 夾	855 🕶		0	
我的最爱	名稱		修改日期	頭型		大小	
1 下载	🎉 source		10/5/2012 12:07	檔案資料夾			
三 桌面	mission01_adv	-	14/3/2012 13:59	文字文件			
12 最近的位置	mission01_easy mission02_adv		開版(O) 列印(P)				
<b>,</b> 媒體櫃	mission02_easy		編輯(E)		_		
文件	mission03_adv mission03_easy	12	Convert to Adobe PDF				
→ 音樂	mission05_easy	12	Combine supported files in Acro	bat			
■ 視訊 =	mission04_adv	(a) 滞借(S) mission01 adv.txt				A COLORED	
■ 圖片	sightwordpark game00		開啟檔案(H)			Dreamweaver 8	
	sightwordpark_game01_advmode		共用對象(H)			WordPad	
電腦	sightwordpark_game01_easymode		Add to archive			🗐 記事本	
Windows7_OS (	sightwordpark_game02_advmode	Add to "mission01_adv.rar"			選擇預設程式(C)		
S CD 光碟機 (D:) L	sightwordpark_game02_easymode		Compress and email Compress to "mission01 adv.rar		1	14,77	
HD-CXU2 (F:)	sightwordpark_game03_advmode		Compress to missionUI_adv.rar 還原舊版(V)	and email		1,02	
Lenovo Recove	sightwordpark_game03_easymode					99	
ELCOMMON (	sightwordpark_game04_advmode		傳送到(N)			1,19	
public (\\edbfsC	sightwordpark_game04_easymode		剪下(T)			1,19	
with the second	sightwordpark_intro		複製(C)			8,03	
	٩. [		建立捷徑(S)			•	
mission01 adv 修改日期: 14/3/2012 13:59 建立		建立提供(5) 删除(D)				1.	
文字文件	大小: 1.47 KB		重新命名(M)				

Edit the text files for **Easy Mode**:

- ONE question per line. Do not enter any punctuation.
- Type FIVE entries for each question. The FIRST entry on the line is the question. The SECOND one is the answer key. The THIRD and the FORTH ones are distracters. The LAST one is correct answer shown after the question is being answered.
- Separate each word by pressing the TAB button once.

Words can only use alphabetic characters.

📃 missio	on03_easy	/.txt - 記事	本		
檔案(F)	編輯(E)	格式(0)	檢視(⊻)	說明( <u>H</u> )	
an_	d	е	g	and	*
_way	a	e d	o j	away	
bi_	g l	y j		big	
b_ue		j	t	blue	=
c_n	a	g b	h	can	
_ome	С		n	come	
do_n	W	С	v	down	
f_nd	i	ţ	S	find	
fo_	r	d	S	for	
fun_y	n	m	W	funny	
g_,	0	Z	У	go	
_elp	h	f	r	help	
her_	e i	W	p l	here	
_n		k		in	
ī_	S	g	У	is	Ϋ́.
-t	i	ţ	С	it	
ju_p	m	i	р	jump	
litt_e	1	t	0	little	
loo_	k	е	W	look	
m_ke	а	С	S	make	
m_	е	a	С	me	
m	У	k	Z	my	
_ot	n	u	e	not	
o_e	n	m	Ь	one	
pl_y	a	S	0	play	
re_	d	g h	u	red	
_un	r		P	run	
s_id	a	m	e	said	
se_	e t	u	x h	see the	
_he		p j		three	
thre_	e t		s i		
_0		x		to	
tw_	0	e	S O	two	
P	u	x l	o s	up	
W_	е	1	2	we	+
•					• ai

Edit the text files for **Pro Mode**:


- ONE question per line. Do not enter any punctuation.
- Type THREE entries for each question. The FIRST entry is the answer key. The SECOND and the THIRD ones are distracters.
- Separate each word by pressing the **TAB** button once.
- Words can only use alphabetic characters.

	-02 - 1 - 1 - 1	* <b>]</b> =+		
missic 檔案(F)	n03_adv.txt 編輯(E) 格	- 記爭本 [ 式( <u>O</u> ) 檢視(		×
			V) #7149( <u>D</u> )	1015
and	nad	nda		-
away	waya	waay		
big	bij	dij		
blue	bule	beul		Ξ
can	cnm	anc		
come	comn	cnne		
down	domn	dwnn fwra		
find for	fjnd fou	fung ruf		
		fany		
funny help	fuuny	hlepp		
here	hep tere	ereh		
jump	jnnp	jimp		
little	lottle	tolle		
look	luuk	loko		
make	makt	maek		
not	ont	nat		
one	onu	oen		
play	klay	alpy		
red	redd	reerd		
run	rnnu	renu		
said	soid	asid		
see	seee	siie		
the	tde	eht		
three	reeth	treee		
two	twoo	otw		
where	whara	wherr		
yellow	ylloew	yollew		
you	yuo	yyou		
all	aili	aii		
are	rea	aeer		
ate	tae	ated		
black	blcck	backl		
brown	brouwn	bowrn		
but	buut	bnt		
1		2	•	
				d

# **Online Activity 4 – Sight Word Express**

In each round, a train comes with a sentence. Players need to complete the sentence by filling in the blank with the words provided. A correct sentence will start the train.

### 1. Interface:



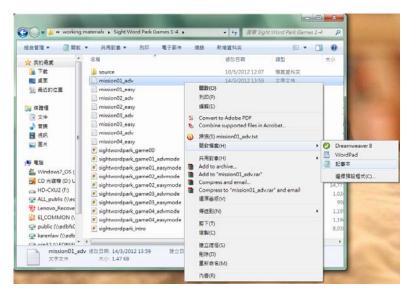
The Bird: Listen to the word again.

Back: Go back to the game menu.

# 2. Create a new game using your own words

Open the game folder. Double-click the text files to edit the word lists.

To edit words in Easy Mode, right click *mission04\_easy.txt* and open it with Notepad. To edit words in Pro Mode, right click *mission04\_adv.txt* and open it with Notepad.



Edit the text files for **Easy Mode**:

- ONE question per line. Do not enter any punctuation.
- Type FOUR entries for each question. The FIRST entry on the line is the question. The SECOND one is the answer key. The THIRD and the FORTH ones are distracters. Separate each word by pressing the TAB button once.

Words can only use alphabetic characters.

🧾 mission04_easy.txt - 記事本					
榴案(F) 編輯(E) 格式(O) 檢視(	⊻) 說明(	Ð			
I eat cake. I have a dog a cat. I throw the rubbish	2	and awav	on come	you	
I have a dog. The sky is I read. can here. Come	blue not Where	ve red Blue	the and Y	Y Y	
here. Come "Please sit, Mary." I can't my ruler. This gift is you. The clown is	find for	one two	up funny you can	play	
I to school by bus. I my mum make cooki Come here eat a banana .	es.	go help three	you here Y		Y
The toy is the boy		1n	Where	it	Y
Tom my friend. We like it They into the water My brother is cute. at the bee.	my •	find jump little	Y can vou	make i+	Y Y
			TOOK	Y Y here	
My mum will make a pie f Where is pencil? Tom does go to scho	ol today	y.	not not	one	can
I have apple for lu I with Mary and Tom The apple is I with my dog. "Come here," Mary.	red run said	play make red funny	red my said not	a down Y Y Y	Y Y
I with my eyes. kitten is cute. I have rabbits. We walk the park.	see The three to	three You where see	and Run jump here	Y Y	
I have hands.	two	летр	a	I	

Edit the text files for **Pro Mode**:

- ONE question per line. Do not enter any punctuation.
- Type FOUR entries for each question. The FIRST entry on the line is the question. The SECOND one is the answer key. The THIRD and the FORTH ones are distracters. Separate each word by pressing the TAB button once.
- Words can only use alphabetic characters.

🥘 mission04_adv.txt - 記事本			
福案(E) 編輯(E) 格式(Q) 檢視(V) 說明(H)			
I play football with my friends. always The bees fly the flowers. around best I like playing football it is fun.' It has raining for three days. been Brush your teeth you go to bed. before	around many because don't sleep	Ÿ always made	would
Please me on the phone. call been It was this morning. cold call He a good job. does five best	Y off sing your	Y	
Iknow. don't call many Tom is a runner. fast tell wish He won the prize. first goes why There are ducks. five use gave We the treasure! found would those	Y Y Y		
Tom me a gift yesterday.    gave both      He to school by bus.    goes read      The tree is    green which before      The dog likes new house.    its off      I a paper plane yesterday.    made tell	right fast Y us best		
How apples do you have? many made Turn the light. off cold fast	around Y buy Y does		
"Read us a story, please.' ' All!'" Let's a song. sing gave many Please down. sit use off		sing	always
I sometimes on the sofa. sleep these Please me a story. tell call They like teacher. their always made	found best	Y	
are Tom's pencils. These Don't Put books on the desk. those been "Once a time, there was a frog." upon	Their around call	right	
4			